The Reduction of β -Iodo Azides.

A Stereospecific Synthesis of Aziridines^{1a}

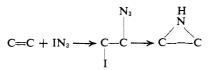
Alfred Hassner, Gary J. Matthews,^{1b} and Frank W. Fowler^{1c}

Contribution from the Department of Chemistry, University of Colorado, Boulder, Colorado 80302. Received January 16, 1969

Abstract: A new synthesis of aziridines has been developed and the synthetic potential examined in detail. The substrates for the synthesis, β -iodo azides, were readily obtained from the highly stereoselective and regioselective addition of iodine azide to substituted ethylenes. Aziridine formation requires selective reduction of the azide function followed by base-catalyzed ring closure; competing side reactions are elimination of the elements of iodine azide and hydrogenolysis of the iodo group. The extent of reductive elimination is dependent on the stability of conformers with coplanar iodo and azido groups; aryl groups further enhance elimination in these conformers. Elimination specifically occurred in the LAH reduction of Δ^2 -cholestene, trans-stilbene, and cinnamyl alcohol adducts. Hydrogenolysis of the iodo function becomes competitive with aziridine formation in the sterically less hindered primary iodides. A study of reducing agents by means of product analysis suggests that only reducing agents which may possess Lewis acid properties favor reduction over elimination, *i.e.*, LAH, LAH · AlCl₃, or B₂H₆, but not NaBH4, LiBH4, or Zn. The optimum reagent, LAH, was applied to the mild synthesis of mono-, di-, tri-, and tetrasubstituted aziridines.

A convenient and versatile synthesis of aziridines is desirable in order to permit studies of the industrial and chemotherapeutical potentials of this important heterocyclic system.

Pseudohalogen additions to olefins can provide the precursors for an aziridine synthesis, but most of the pseudohalogen reagents possess limitations which restrict their general application. Nitrosyl chloride can only be applied to the synthesis of tetrasubstituted aziridines.² Iodine isocyanate was found to be unreactive toward such olefins as stilbenes, α , β -unsaturated esters and ketones, and some trisubstituted olefins.³ The nonstereospecific addition of N,N-dichlorourethan is further complicated by allylic chlorinations when applied to substituted alkenes.⁴ Iodine azide was found to be the most versatile of the pseudohalogens,⁵ *i.e.*, high selectivity combined with high reactivity, and could be the reagent of choice for a practical aziridine synthesis.

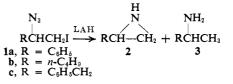


The bifunctionality in β -iodo azides presents several possible reaction sites for reducing agents, such as hydrogenolysis of the iodo function, reduction of the azide group, and reductive elimination⁶ of both species. Formation of an aziridine ring requires selective reduction of the azide moiety followed by base-catalyzed ring closure. The properties of lithium aluminum hydride (LAH) such as availability, high hydride to weight ratio, and mild reaction conditions capable of accomplishing both reaction steps make it the reagent of choice. Aziridines, including styreneimine and many others, have been found to be inert to LAH.⁷⁻⁹ A series of experiments was undertaken to test the predictability of LAH reductions of β -iodo azides and their applicability to the stereospecific synthesis of mono-, di-, tri-, and tetrasubstituted aziridines. A choice of alternate reducing agents is discussed.

Results

Monosubstituted Aziridines. The products from the LAH reduction of IN₃ adducts of terminal olefins are contingent on the regiochemistry¹⁰ of the adducts; those containing a primary iodo group are susceptible to hydrogenolysis.

When α -azido- β -iodoethylbenzene (1a) reacted with LAH, the crude product (ca. 80%) contained 2-phenylaziridine (2a) and α -aminoethylbenzene (3a) which were separated in low yield by distillation. Their relative amounts by nmr were 7:3. Similar results were obtained from the reduction of 2-azido-1-iodohexane (1b), the aziridine **2b**: amine **3b** ratio being 1:1. Separation of the products was not possible since dimerization occurred, but was accomplished by fractional crystallization of their *p*-nitrobenzoyl derivatives. The aziridine 2c: amine 3c ratio derived from 2-azido-1-iodo-3-phenylpropane (1c) was 3:2, determined by nmr integration as well as by the weight ratio of the isolated *p*-nitrobenzoyl



derivatives. Pure 2-benzylaziridine (2c) was readily prepared by a two-step sequence, conversion of 1c to the

^{(1) (}a) Stereochemistry. XLI. For the previous paper see G. J. Matthews and A. Hassner, *Tetrahedron Lett.*, 1833 (1969). (b) NIH Predoctoral Fellow, 1964–1967. (c) NASA Predoctoral Fellow, 1965– 1967.

⁽²⁾ G. L. Closs and S. J. Brois, J. Amer. Chem. Soc., 82, 6068 (1960). (3) A. Hassner, M. E. Lorber, and C. Heathcock, J. Org. Chem., 32,

^{540 (1967),} and references therein. (4) T. A. Foglia and D. Swern, ibid., 31, 3625 (1966); 32, 75 (1967);

^{33, 766 (1968).}

⁽⁵⁾ F. W. Fowler, A. Hassner, and L. A. Levy, J. Amer. Chem. Soc., 89, 2077 (1967).

⁽⁶⁾ J. F. King and R. G. Pews, Can. J. Chem., 42, 1294 (1964).

⁽⁷⁾ A. Hassner and C. H. Heathcock, J. Org. Chem., 30, 1748 (1965).

⁽⁸⁾ K. Kotera, et al., Tetrahedron, 24, 1727 (1968); Tetrahedron Lett.,

^{1651 (1968),} and references therein.

⁽⁹⁾ K. Ichimura and M. Ohta, Bull. Chem. Soc. Jap., 40, 432 (1967).

⁽¹⁰⁾ Regio refers to directional effects in bond making or breaking; see A. Hassner, J. Org. Chem., 33, 2684 (1968).

Ť.

 $RCHCHR' \rightarrow RCH-CHR' + RCH=CHR'$

Iodo azide	Reagent	% aziridine	% olefin
7 (erythro)			
$\mathbf{R} = \mathbf{R}' = \mathbf{C}_{6}\mathbf{H}_{5}$	LAH		80 (trans)
7	LAH, cat. ^a		80 (trans)
7 7	NaBH₄ ^b		96 (trans)
7	LiAlCl ₃ H ^c	18 , 83 (trans) ^{d,e}	
7	B_2H_6 ; NaOH	18 , 87	
8 (threo)			
$\mathbf{R} = \mathbf{R}' = \mathbf{C}_{6}\mathbf{H}_{5}$	LAH	19 , 53 (<i>cis</i>)	36 (trans)
		18 , 11 (trans)	
9 (erythro)			
$\mathbf{R} = \mathbf{R'} = \mathbf{C}\mathbf{H}_3$	LAH	20 , 100 (trans) ^d	
10 (<i>threo</i>)			
$\mathbf{R} = \mathbf{R}' = \mathbf{C}\mathbf{H}_3$	LAH	21 , 100 $(cis)^d$	
11 (erythro)			
$\mathbf{R} = \mathbf{R'} = \mathbf{C}_2 \mathbf{H}_5$	LAH	22 , 100 (trans) ^d	
12 (erythro)	* * *		
$\mathbf{R} = \mathbf{R'} = i - \mathbf{Pr}$	LAH	23 , 95 (trans) ^d	<5
13 (erythro)	T 4 TT		- /.
$\mathbf{R} = \mathbf{C}_{6}\mathbf{H}_{5}; \ \mathbf{R}' = \mathbf{C}\mathbf{H}_{3}$	LAH	24 , 95 (trans) ^d	5 (trans)
14 (trans)	TAL	35 100 <i>d</i>	
$\mathbf{R}, \mathbf{R}' = (\mathbf{C}\mathbf{H}_2)_3$ 15 (trans)	LAH	25 , 100^d	
$R, R' = (CH_2)_4$	LAH	26 , 100^d	
$R, R = (CH_2)_4$ 16 (trans)	LAII	20, 100-	
$R, R' = (CH_2)_5$	LAH	27 , 100^d	
17 (trans)	L/ 111	27, 100	
$\mathbf{R}, \mathbf{R}' = (\mathbf{CH}_2)_6$	LAH	28 , 100^{d}	
17	$LiBH_4$ or $NaBH_4$	-0, 100	<5
17	Zn-HOAc		100

^a CoBr₂ or SnCl₂ was used as catalyst; G. A. Olah, *J. Amer. Chem. Soc.*, **81**, 3165 (1959). ^b In glyme in the presence of cobalt(II) tris-(2,2-dipyridyl bromide): K. Ponsold, *J. Prakt. Chem.*, **36**, 148 (1967). Mainly starting material (84–90%) was obtained using NaBH₄ in refluxing isopropyl alcohol or NaBH₄–AlCl₂ in diglyme. ^c Followed by addition of an excess of LAH. ^d As indicated by nmr of crude product. ^e Difficult to purify.

iodoamine salt 4 with diborane and subsequent ring closure with base.

The I-t-butyl regiospecific adduct 5 of t-butylethylene gave only 2-t-butylaziridine (6) and no hydrogenolysis product.

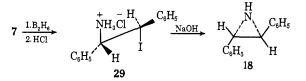


2,3-Disubstituted Aziridines. Another possible competition with reduction of the azido group in β -iodo azides is elimination of IN₃. The formation of olefin side product is most predominant in the reduction of the IN₃ adducts of *sym*-diaryl ethylenes. Accurate determination of the ratio of olefin to aziridine was not possible by gc due to decomposition of the aziridines during distillation and/or irreversible absorption on the column. Analysis was achieved by nmr integration of the easily distinguishable vinylic protons or by measurement of the total volume of gas evolved during the reduction.

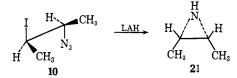
Two equivalents of gas (1 equiv of N_2 and 1 equiv of H_2) are expected for complete conversion to an aziridine or amine function (Scheme I), whereas olefin formation by Scheme II produces only 1 equiv of gas.

The reduction of *erythro*-1-azido-2-iodo-1,2-diphenylethane gave 80% *trans*-stilbene (83% on the basis of gas evolved). The application of other reducing agents is shown in Table I.

trans-Diphenylaziridine $(18)^{11}$ is best obtained in a two-step sequence, the intermediate *erythro*-1-amino-2-iodo-1,2-diphenylethane hydrochloride (29) being prepared by the diborane reduction of 7. A considerable yield enhancement for this sluggish reaction is accomplished by heating to 50°, the gross reaction requiring

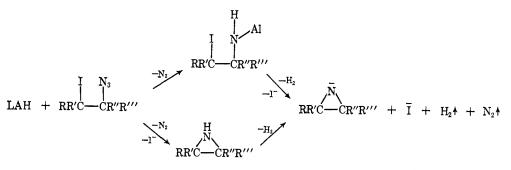


65 hr for complete loss of the azide absorption at 2100 cm⁻¹. The analogous *threo*-2-azido-3-iodobutane (10) gave *cis*-2,3-dimethylaziridine (21) exclusively; a quantitative yield was also indicated by the 2 equiv of gas evolved from the reaction.



The *trans*-dialkylaziridines **22–24** were obtained from the corresponding *erythro*-iodo azides **11–13** without for-

(11) H. W. Heine, D. C. King, and L. A. Portland, J. Org. Chem., 31, 2662 (1966).



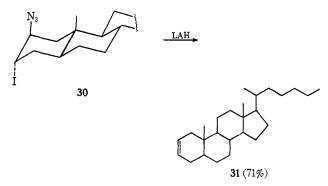
Scheme II

NI

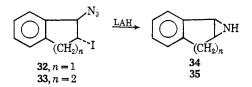
mation of olefins. Only a trace amount, <5%, of diisopropylethylene could be detected in the reduction of 12.

Phenyl substituents appear to favor the elimination reaction as was observed in the reduction of the *erythro*-iodo azide 13; nmr and the gas evolved indicated 5% *trans*-1-phenylpropene.

The application of this procedure is highly recommended for the synthesis of fused aziridines in good yields. In only one instance, 2β -azido- 3α -iodocholestane (**30**), was the olefin obtained in large amounts. This preferred elimination unquestionably arises from the rigid, *trans*-coplanar arrangement of the iodo and azido functions, stereoelectronically favoring E2 eliminations.

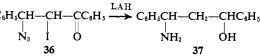


Indene and 1,2-dihydronaphthalene were converted to their corresponding aziridines 34 and 35. The instability of these specific products¹² makes it difficult to obtain reproducible yields.

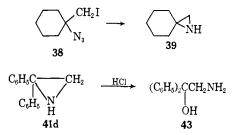


It was hoped that the ability of IN₃ to form adducts with α,β -unsaturated systems would lead to the synthesis of α,β -aziridinyl ketones and carboxylates. LAH was unsuccessful in these attempts since *erythro*-3-azido-2iodo-3-phenylpropionate gave cinnamyl alcohol as the major product (60% by nmr) and 1,3-diphenyl-3-azido-2-iodo-1-propanone (**36**) gave 1-amino-1,3-diphenyl-3propanol (**37**) in 67% yield.

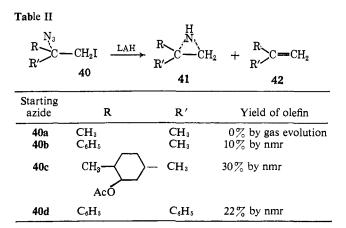
(12) A. Hassner and C. Heathcock, Tetrahedron, 20, 1037 (1964).



2,2-Disubstituted Aziridines. The LAH reduction of 38 produced 1-azaspiro[2.5]octane (39) in quantitative yield (nmr and gas evolution analysis).



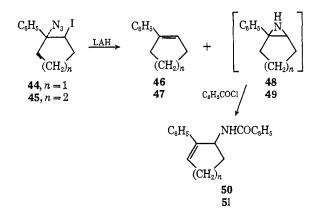
Subtle steric and electronic effects are at play in the syntheses of 2,2-disubstituted aziridines (see Table II).



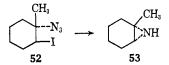
Treatment of 2,2-diphenylaziridine **41** with HCl followed by neutralization gave amino alcohol **43** as well as unchanged **41**.

2,2,3-Trisubstituted Aziridines. Attempts to synthesize aziridines of this structure were thwarted only in the presence of phenyl substituents. (1-Azido-2iodo-1-phenyl)cyclopentane (44) and -cyclohexane (45)reacted with LAH to give 22 and 20% (by nmr) of1-phenylcyclopentene and -cyclohexene, respectively.The formation of the corresponding aziridines (48 and49) could only be inferred by the isolation of (Nbenzoyl-3-amino-2-phenyl)cyclopentene and -cyclohexene (50 and 51), respectively, from treatment of thecrude products with benzoyl chloride. On the other

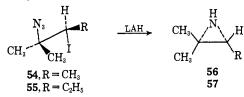
Journal of the American Chemical Society | 91:18 | August 27, 1969



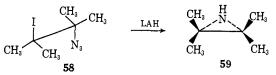
hand, aziridine 53 was isolated from the reduction of 52 in 81% yield.



The trialkylethylene adducts 54 and 55 gave fair yields (45 and 60%, respectively) of 3-methyl- and 3-ethyl-2,2-dimethylaziridines (56 and 57). The high volatility of these aziridines is responsible for the lower than usual yields.



2,2,3,3-Tetrasubstituted Aziridines. Using the proper precautions for preparing the iodo azide 5813 followed by LAH reduction, the volatile 2,2,3,3-tetramethylaziridine (59) was obtained in 56% yield; nmr showed the formation of only 2% olefin.



Discussion

The complete stereospecificity in the reductive ring closure of β -iodo azides to aziridines confirms the *trans* stereochemical assignment⁵ made to these IN₃ adducts. In most cases β -iodo azides were converted to aziridines under the mild conditions of LAH in ether at 0° . Any further reactions of the strained aziridine ring (e.g.,polymerization) and toxicity hazards¹⁴ are minimized. In addition, an ether solution or an ether concentrate can be used for subsequent reactions after filtration of the aluminum salts and drying over MgSO4. Using this procedure the conversion of crude aziridines to acyl, carbamyl, or other derivatives was accomplished in good vield.

The occurrence of iodide hydrogenolysis as a side reaction in aziridine formation correlates well with the postulated mechanism for halide reduction, an attack of a nucleophilic hydride complex on the halide-bearing carbon atom.¹⁵ This backside attack is very sensitive to steric effects. Accordingly, only unhindered primary iodo functions were displaced by hydride and the amount of displacement decreased in the order of β -nbutyl > β -benzyl > β -phenyl. Steric effects in β -trisubstituted iodides (i.e., 1-azido-2-iodo-2,2-dimethylbutane (5)) and 2,2-disubstituted 1-iodo-2-azidoethanes completely inhibited iodide hydrogenolysis.

Differentiation of an acyl derivative of the aziridine vs. that of a primary amine side product was readily achieved by an examination of the ir and nmr spectra of these products. In this manner an estimate of the ratio of aziridine to primary amine in the crude product was obtained.

2.2-Disubstituted aziridines and their benzoyl derivatives were observed to undergo facile ring opening, indicative of a solvolysis to a tertiary carbonium ion (see formation of 43 from 41d and of 50 and 51 from 48 and 49, respectively).

On the basis of the volume of gas evolved during LAH reduction (see Schemes I and II) it is possible to estimate the extent of IN₃ elimination as a side reaction (see Table III). The relative amount of olefin formed depends

Table III. Volume of Gas Evolved from Treatment with LAH in Ether at 0°

1-Iodobutane 3.83 0.00 (3 hr) ^c Standard	Reactant	Moles 3 Reactant	× 103 Gase	Gross reaction time	Olefin deduced, $\%$
3-Azidocyclohexene3.988.03<5 minStandard1a1.843.701 hr0a1c2.304.5245 min3a71.151.344 hr $83a$ total92.294.581.75 hr0102.264.533 hr0131.963.722.25 hr5a142.574.732 hr17152.885.181.75 hr20162.504.821.5 hr7172.825.562.5 hr3331.452.981 hr0382.104.234.5 hr0402.444.861 hr0411.943.12<5 hr38 ^b 522.624.204 hr39	Aziridine	4.36	4.55	5 min	Standard
1a 1.84 3.70 $1 hr$ 0^a 1c 2.30 4.52 $45 min$ 3^a 7 1.15 1.34 $4 hr$ 83^a 9 2.29 4.58 $1.75 hr$ 0 10 2.26 4.53 $3 hr$ 0 13 1.96 3.72 $2.25 hr$ 5^a 14 2.57 4.73 $2 hr$ 17 15 2.88 5.18 $1.75 hr$ 20 16 2.50 4.82 $1.5 hr$ 7 17 2.82 5.56 $2.5 hr$ 3 33 1.45 2.98 $1 hr$ 0 38 2.10 4.23 $4.5 hr$ 0 40 2.44 4.86 $1 hr^{a.d}$ 0 41 1.94 3.12 $<5 hr$ 38^b 52 2.62 4.20 $4 hr$ 39	1-Iodobutane	3.83	0.00	(3 hr)¢	Standard
$ \begin{array}{cccccccccccccccccccccccccccccccccccc$	3-Azidocyclohexene	3.98	8.03	<5 min	Standard
71.151.344 hr 83^{a} total92.294.581.75 hr0102.264.533 hr0131.963.722.25 hr5^{a}142.574.732 hr17152.885.181.75 hr20162.504.821.5 hr7172.825.562.5 hr3331.452.981 hr0382.104.234.5 hr0402.444.861 hra.4411.943.12<5 hr38^{b}522.624.204 hr39	1a	1.84	3.70	1 hr	0ª
$\begin{array}{c ccccccccccccccccccccccccccccccccccc$	1c	2.30	4.52	45 min	3ª
92.294.58 1.75 hr 0102.264.53 3 hr 013 1.96 3.72 2.25 hr 5^{α} 14 2.57 4.73 2 hr 17 15 2.88 5.18 1.75 hr 20 16 2.50 4.82 1.5 hr 7 17 2.82 5.56 2.5 hr 3 33 1.45 2.98 1 hr 0 38 2.10 4.23 4.5 hr 0 40 2.44 4.86 $1 \text{ hr}^{\alpha.d}$ 0 41 1.94 3.12 $<5 \text{ hr}$ 38^{\flat} 52 2.62 4.20 4 hr 39	7	1.15	1.34	4 hr	83ª
102.264.533 hr0131.96 3.72 2.25 hr 5^a 142.57 4.73 2 hr 17 152.88 5.18 1.75 hr 20 162.50 4.82 1.5 hr 7 172.82 5.56 2.5 hr 3 33 1.45 2.98 1 hr 0 38 2.10 4.23 4.5 hr 0 40 2.44 4.86 1 hr $a.4$ 1.94 3.12 <5 hr 38^b 52 2.62 4.20 4 hr 39				total	
13 1.96 3.72 2.25 hr 5^a 14 2.57 4.73 2 hr 17 15 2.88 5.18 1.75 hr 20 16 2.50 4.82 1.5 hr 7 17 2.82 5.56 2.5 hr 3 33 1.45 2.98 1 hr 0 38 2.10 4.23 4.5 hr 0 40 2.44 4.86 $1 \text{ hr}^{a.d}$ 0 41 1.94 3.12 $<5 \text{ hr}$ 38^b 52 2.62 4.20 4 hr 39	9	2.29	4.58	1.75 hr	0
142.574.732 hr17152.885.181.75 hr20162.504.821.5 hr7172.825.562.5 hr3331.452.981 hr0382.104.234.5 hr0402.444.861 hra.41943.12<5 hr38 ^b 522.624.204 hr39	10	2.26	4.53	3 hr	0
15 2.88 5.18 1.75 hr 20 16 2.50 4.82 1.5 hr 7 17 2.82 5.56 2.5 hr 3 33 1.45 2.98 1 hr 0 38 2.10 4.23 4.5 hr 0 40 2.44 4.86 1 hr $a.d$ 41 1.94 3.12 <5 hr 38^b 52 2.62 4.20 4 hr 39	13	1.96	3.72	2.25 hr	5^a
16 2.50 4.82 1.5 hr 7 17 2.82 5.56 2.5 hr 3 33 1.45 2.98 1 hr 0 38 2.10 4.23 4.5 hr 0 40 2.44 4.86 1 hr $a \cdot d$ 0 41 1.94 3.12 <5 hr 38^b 52 2.62 4.20 4 hr 39	14	2.57	4.73	2 hr	17
$\begin{array}{cccccccccccccccccccccccccccccccccccc$	15	2.88	5.18	1.75 hr	20
33 1.45 2.98 $1 hr$ 0 38 2.10 4.23 $4.5 hr$ 0 40 2.44 4.86 $1 hr^{a \cdot d}$ 0 41 1.94 3.12 $<5 hr$ 38^{b} 52 2.62 4.20 $4 hr$ 39	16	2.50	4.82	1.5 hr	7
38 2.10 4.23 4.5 hr 0 40 2.44 4.86 1 hr a·d 0 41 1.94 3.12 <5 hr	17	2.82	5.56	2.5 hr	3
40 2.44 4.86 1 hr a.d 0 41 1.94 3.12 <5 hr 38b 52 2.62 4.20 4 hr 39	33	1.45	2.98	1 hr	0
41 1.94 3.12 <5 hr 38 ^b 52 2.62 4.20 4 hr 39	38	2.10	4.23	4.5 hr	0
52 2.62 4.20 4 hr 39	40	2.44	4.86	1 hr a.d	0
	41	1.94	3.12	<5 hr	38
45 1.72 2.64 4.5 hr 49 ^b	52	2.62	4.20	4 hr	39
	45	1.72	2.64	4.5 hr	49%

^a Value agrees with the nmr integration of the crude product from the reduction. ^b The nmr integration indicated approximately half as much olefin formation. ^o Observed for 3 hr. ^d Reaction was run at 23°. • STP.

upon preferred conformations and the nature of substituents in the starting β -iodo azide. Coplanarity, either syn or anti, is one of the important requirements in E2 eliminations.¹⁶ erythro diastereomers have a low-energy conformation (i) with a anti-coplanar arrangement of the iodo and azido groups which favors elimination. threo diastereomers and adducts from unsymmetrically disubstituted ethylenes have syn-coplanar conformers (ii and iii) in which energy lowering may be achieved by London forces between the polarizable iodo and azido groups.¹⁷ Such structural features are con-

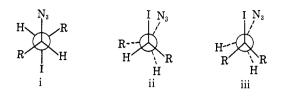
(15) N. G. Gaylord, "Reduction With Complex Metal Hydrides," Interscience Publishers, New York, N. Y., 1956.
(16) C. H. Depuy, R. D. Thurn, and G. F. Morris, J. Amer. Chem. Soc., 84, 1314 (1962).

(17) E.L. Eliel, N. L. Allinger, S. J. Angyal, and G. A. Morrison, "Conformational Analysis," Interscience Publishers, New York, N. Y., 1965, Chapter 1.

⁽¹³⁾ A. Hassner and G. J. Matthews, University of Colorado, to be

published separately. (14) R. M. Acheson, "An Introduction to the Chemistry of Hetero-cyclic Compounds," 2nd ed, Interscience Publishers, New York, N. Y., 1967, pp 6–17.

ducive to a concerted bimolecular elimination of the type proposed to account for a remarkably facile reduction of 8-substituted 1-bromonaphthalenes¹⁸ and orthosubstituted anisoles.¹⁹ The percentage of elimination



is further enhanced by phenyl substituents which reduce the activation energy for β eliminations involving benzylic substituents.20

The contrasting behavior of the reducing agents studied can be correlated on a structure-reactivity basis. The marked difference in the sensitivity of various functional groups to reducing agents has been attributed to the nucleophilicity of the attacking species.²¹ A compilation of the reagents which effect a facile reduction of the azide function in β -iodo azides coincides with a list of reducing reagents which possess Lewis acid character, i.e., diborane, LAH, and the "mixed hydrides." A further stipulation is that for maximum effect the Lewis acid should be incorporated in the reducing species and not in the form of "gegen" substances, such as the lithium ion in LiBH₄ and mixtures of CoBr₂ or SnCl₂ with LAH. Both the elimination as well as the reduction of the azide function are enhanced if the reducing species are better hydride donors.

The specific site for electrophilic attack on the azido group has been suggested to be the carbon substituted nitrogen atom.^{7,22} This is also substantiated by MO calculations.⁷ The results reported here are consistent with this postulate in that compounds bearing a tertiary azide are reduced much slower than secondary azides (see Table III).

In contrast, nucleophilic species, e.g., hydride, should attack the terminal nitrogen. The isolation of unstable disubstituted triazenes from the reaction of azides with cyanide,7 Grignard reagents,7,22 and triphenylphosphine²³ strongly support this view. The nucleophilic activity of LAH is apparent in the reductive eliminations of β -iodo azides. A transition state involved in such a process requires the development of a negative charge on the geminal carbon atom. A phenyl substituent, as compared to alkyl substituents, should therefore lower the activation energy of the elimination reaction.

The requirement of both a strong hydride donor and a Lewis acid suggests a five-membered ring cyclic transfer scheme (iv) for the reduction of azido groups. Preliminary coordination of LAH followed by cyclic hydride transfer was advanced to explain products from the reduction of steroid epoxides²⁴ and propargyl hal-

 (24) (a) E. C. Ashby and B. Cooke, J. Amer. Chem. Soc., 90, 1625 (1968);
 (b) E. Glotter, S. Greenfield, and D. Lavie, Tetrahedron Lett., 5261 (1967).

ides.²⁵ The sluggish reduction by diborane may be explained by the weak hydride donating properties of this Lewis acid.



The contrast in activity of various reducing agents is illustrated in the reduction of erythro-1-azido-2-iododiphenylethane (7) (see Table I). This suggests that the synthesis of other aziridines unattainable by LAH reduction might be possible by the use of alternate reducing agents.

Experimental Section²⁶

General. The general procedure for iodine azide addition was followed as described.⁵ Both iodo and azido functions are quite labile in the iodo azide adducts and elemental analysis was precluded with some azides, since extensive decomposition occurred on attempted distillation. However, evidence for complete addition can be obtained from the appearance of very strong asymmetric stretching absorption at ca. 2100 cm⁻¹ and the disappearance of the vinylic proton absorption in the nmr spectra.

General Procedure for the LAH Reduction of β -Iodo Azides. A mixture of 90 ml of anhydrous ether and 2.50 g of LAH in a 250-ml, three-necked flask fitted with a reflux condenser, mechanical stirrer with a Teflon blade, and an addition funnel, was cooled by an ice bath. To the stirred slurry was added a solution of 0.03-0.045 mol of the β -iodo azide in a minimal amount of ether (usually 15-20 ml).

Caution! The β -iodo azide should be added slowly over a period of 20-30 min to avoid vigorous delayed frothing.

Once the addition was complete, the mixture was allowed to warm to room temperature and to stir for 8-12 hr. Work-up was accomplished by the slow addition of 10 ml of 20% sodium hydroxide followed by 30-45 min of vigorous stirring. The white, granular salts were filtered through a medium porosity sintered-glass funnel and washed well with ether. The dried (MgSO₄) filtrate was concentrated in vacuo.

Caution! Several of the aziridines decomposed rapidly when concentrated without scrupulous drying.

A separate apparatus was used for the gas evolution experiments (see Table III). The reaction flask was dried in an oven at 120° for several hours. The apparatus consisted of a 200-ml, twonecked flask, one neck sealed with a size 14 rubber septum and one fitted with a reflux condenser which was connected through a Dry Ice trap to a gas buret. The reaction flask was immersed in a 0° constant-temperature bath and 0° water was continually pumped through a condenser. After the reaction vessel was charged with ca. 2.0 g of LAH and 50 ml of ether, it was equilibrated for 4-5 hr. The iodo azide sample was dissolved in dry ether in an appropriate volumetric flask. The desired aliquot (5-15 ml) from the volumetric was injected into the reaction vessel with a hypodermic syringe. After injection the volumetric changes were monitored at 15-min intervals. Several measurements were made for each blank volume of ether injected.

LAH Reduction of α -Azido- β -iodoethylbenzene (1a). From 40.0 g of the iodo azide 1a⁵ there was obtained 14.3 g of colorless product which was distilled through a 12-in. spinning-band column. The 2-phenylaziridine (2a, 2.14 g, bp 90-94° (11 mm) (lit. 27 94-95° (10 mm)) was separated from α -aminoethylbenzene (3a, 1.44 g, bp

(27) S. J. Brois, J. Org. Chem., 27, 3532 (1962).

⁽¹⁸⁾ G. J. Karabatsos and R. L. Shone, J. Org. Chem., 33, 619 (1968). (19) J. Packer, J. Vaughn, and E. Wong, J. Amer. Chem. Soc., 80, 905 (1958).

⁽²⁰⁾ J. F. Bunnett, Angew. Chem. Intern. Ed. Engl., 1, 225 (1962).

^{(21) (}a) H. C. Brown and B. C. Subba Rao, J. Amer. Chem. Soc., 82, 681 (1960); (b) P. Geneste and G. Lamaty, Bull. Soc. Chim. Fr., 669 (1968).

 ⁽²²⁾ J. E. Baldwin and J. E. Patrick, Chem. Commun., 968 (1968).
 (23) J. E. Franz and C. Osuch, Tetrahedron Lett., 841 (1963).

⁽²⁵⁾ J. K. Crandall, D. J. Keyton, and J. Kohne, J. Org. Chem., 33, 3655 (1968).

⁽²⁶⁾ All melting points were determined on a Fisher-Johns melting point block and are uncorrected. Infrared spectra were recorded with a Beckman IR-5 spectrometer. Nuclear magnetic resonance spectra were recorded with either a Varian A-60 or A-60A spectrometer. Microanalyses were performed by Galbraith Laboratories, Knoxville, Tenn. In nmr descriptions, s = singlet, d = doublet, t = triplet, q =quartet, and m = multiplet; Az connotes protons bonded to the carbon of an aziridine ring. All aziridines showed characteristic NH absorption at or near 3250 cm⁻¹.

69-72° (11 mm)). The nmr spectra (CCl₄) of 2-phenylaziridine at τ 2.83 (s, 5), 7.25 (4-band multiplet, 1), 8.08 (d, 1, J = 6 Hz), 8.45 (d, 1, J = 3.5 Hz), and 8.92 (s broad, 1, NH), and α -aminoethylbenzene are identical with those previously reported. 27, 28 A reexamination of the spectral integrations of the crude product mixture showed the aziridine 2a : amine 3a ratio to be 7:3. Extended treatment with LAH produced no change in the product composition.

LAH Reduction of 2-Azido-1-iodohexane (1b). Iodo azide 1b,5 12.04 g, gave 3.99 g of a colorless oil which was judged impure by both an amine N-H shoulder on the aziridine N-H, 3250 cm⁻¹ in the ir, and an uninterpretable nmr spectrum. Attempted distillation of this mixture through a spinning-band column was unsuccessful due to an apparent dimerization which led to a crystalline product, identified as 2,6-di-n-butylpiperazine: mp 84.5-85° from Skellysolve F; m/e 198; nmr (CCl₄) τ 6.9–8.1 (m), 8.38 (s), disappears on addition of D₂O.

Anal. Calcd for C₁₂H₂₆N₂: C, 72.66; H, 13.21. Found: C, 72.58; H, 13.02.

To the crude product, 2.63 g, dissolved in 20 ml of dry benzene and 2.72 g (27 mmol) of triethylamine was added 4.97 g (27 mmol) of p-nitrobenzoyl chloride dissolved in 30 ml of benzene. After 2 hr the triethylamine salt was filtered and the solvent removed from the filtrate in vacuo to give a brown oil. N-(p-Nitrobenzoyl)-1-nbutylaziridine, 1.58 g, $2\overline{2}\%$, was obtained from the pentane levigate of the crude oil: mp 33-36° from Skellysolve F-dichloromethane; ir (smear) 1670 (tertiary amide C==O) and 1520 cm⁻¹ (-NO₂), and no N-H; nmr (CCl₄) showed aziridine ring absorptions at τ 7.49 (m, 2) and 7.82 (m, 1), and no amide N-H.

Anal. Calcd for C13H16O3N2: C, 62.89; H, 6.50. Found: C, 62.83; H, 6.45.

N-(p-Nitrobenzoyl)-2-aminohexane was obtained from crystallization of the residue from the above pentane levigate, 1.58 g: mp 89-92°; mp 95-95.5° after several recrystallizations from benzenecyclohexane; ir (KBr) showed strong N-H, amide I, amide II, and -NO₂ bands at 3300, 1640, 1550, and 1520 cm⁻¹, respectively; nmr (CDCl₃) showed downfield absorptions at τ 3.28 (d broad, 1, J = 8Hz, amide N-H) and 5.87 (m, 1, $W_{1/2} = 20$ Hz). Anal. Calcd for $C_{13}H_{18}O_3N_2$: C, 62.38; II, 7.25. Found: C,

62.26; H. 7.09.

After the nmr absorptions for both *p*-nitrobenzoyl derivatives were characterized, the aziridine : amine ratio resulting from the LAH reduction was interpreted as 1:1 from the respective nmr integrations of the crude N-p-nitrobenzoyl derivatives.

LAH Reduction of 2-Azido-1-iodo-3-phenylpropane (1c). The iodo azide 1c (11.35 g)⁵ gave 5.27 g of a colorless oil from which two basic products from the reaction were separated in the form of their N-p-nitrobenzoyl derivatives.

To 4.95 g of crude 1c in 20 ml of benzene and 4.95 g (37 mmol) of triethylamine was added 6.90 g of p-nitrobenzoyl chloride in 60 ml of benzene. After 1 hr the triethylamine salt was filtered and the solvent removed in vacuo to a volume of about 10 ml. At this point an equal volume of Skellysolve F was added and the solution cooled to 0° to furnish 3.98 g of N-(p-nitrobenzoyl)-2-amino-3-phenylpropane: crude mp 140-144°; mp 147-148° after recrystallizations from benzene-cyclohexane (1:1); ir (KBr) showed a strong N-H absorption at 3300 cm⁻¹, and an amide I, amide II, and -NO₂ bands at 1640, 1550, and 1520 cm⁻¹, respectively; nmr (CDCl₃-DMSO d_6) τ 1.93 (A₂B₂, 4), 2.75 (s, 5), 5.45 (pentet, 1, J = 7 Hz), 7.07 (m, 2), and 8.75 (d, 3, J = 7 Hz).

Anal. Calcd for C16H16O3N2: C, 67.59; H, 5.67. Found: C, 67.44; H, 5.75.

The filtrate from the above crystallization was concentrated and levigated with 300 ml of pentane. Concentration to a volume of 70 ml and cooling to -10° gave 0.195 g of N-(p-nitrobenzoyl) 2benzylaziridine: crude mp 87-90°; mp 89-90° from Skellysolve B (lit.²⁹ mp 85.5-86.5°); ir (KBr) 1670 (*t*-amide C=O) and 1520 cm⁻¹ (-NO2); nmr (CDCl3) 7 1.87 (m, 4), 2.82 (s, 5), 7.04 (m, 2), 7.38 (m, 1), and 7.68 (m. 1).

After the nmr absorptions for both pure p-nitrobenzoyl derivatives were established, the aziridine : amine ratio in the crude product was interpreted at 60:40 from the respective nmr integrations.

2-Benzylaziridine (2c). To a solution of 5.57 g (0.019 mol) of 1c⁵ in 50 ml of tetrahydrofuran (distilled from LAH) was added 50 ml of a commercial diborane solution (1 M BH₃ in tetrahydrofuran).

The salt 4, 1.51 g, was treated with 1.20 g of NaOH in 40 ml of ethanol to give upon work-up 435 mg of 2-benzylaziridine (2c) as a colorless oil: nmr (CCl₄) showed absorptions at τ 2.83 (s, 5), 7.43 (m, 2), 2.0 (m, 1), 8.41 (d, 1, J = 5.5 Hz), 8.67 (s, 1, N-H, vanishes with D_2O), and 8.75 (d, 1, J = 3 Hz).

The N-p-nitrobenzoyl derivative was prepared in 62% yield in benzene,³⁰ mp 90-91° (from Skellysolve B), identical with an authentic sample described in the preceding preparation.

2-t-Butylaziridine (6). LAH reduction of 1-azido-2-iodo-3,3dimethylbutane,⁵ 7.00 g, gave 2.02 g of a volatile colorless liquid: nmr (CCl₄) τ 8.1–8.8 (ABC pattern, 3, Az), 9.14 (s, 9), and 9.42 (s, 1, vanishes in presence of D_2O).

The N-phenylthiocarbamyl derivative (3.6 g from 1.77 g of crude 6) melted at 84-86°; mp 89-90° after several recrystallizations from Skellysolve B which contained traces of acetone.

Anal. Calcd for C13H18N2S: C, 66.62; H, 7.74. Found: C, 66.73: H. 7.84.

Reduction of erythro-1-Azido-2-iodo-1,2-diphenylethane (7) with LAH or NaBH₄. See Table I for results. Reduction of 7 with LAH and Aluminum Chloride. To 75 ml of

dry ether cooled in a Dry Ice-acetone bath was added 1.00 g (7.5 mmol) of sublimed aluminum chloride followed by 100 mg (2.5 mmol) of LAH. The mixture was allowed to warm to room temperature and added to a solution of 7 (3.49 g, 10 mmol) in 125 ml of ether dropwise over 0.5 hr. The reaction was stirred an additional hour, then 2.0 g of LAH was added. The stirring was continued for 2 hr followed by the addition of 7.5 ml of 20% NaOH and filtration. Removal of the solvent from the dried filtrate produced 1.86 g of an oil; nmr (CDCl₃) showed singlet absorptions at τ 2.74, 6.98, and 8.50 which were characteristic of trans-2,3-diphenylaziridine (18), and impurities at τ 2.80, 5.88, and 7.08 (an integration of the singlet at 6.98 against the total aromatic protons indicates ca. 85% trans-2,3-diphenylaziridine). The crude product, 1.55 g, on treatment with hot Skellysolve B and fractional crystallization yielded 690 mg of 18, mp 43-44° (lit. 31 mp 46-47°).

trans-2,3-Diphenylaziridine (18) was best prepared by diborane reduction of 711 except that the reduction was carried out at 50°. Crude 18 was obtained in 87% yield and was recrystallized from pentane: mp 43-44° (lit.³¹ mp 46-47°); ir (pentane smear) 3300, 3050, 1600, 1500, 1450, 1187, 1155, 1105, 1078, 1030, 745, and 695 cm⁻¹; nmr (CCl₄) τ 2.85 (s, 10), 7.15 (s, 2) 8.77 (s, broadened, 1, N–H, disappeared upon addition of D_2O).

cis-2,3-Diphenylaziridine (19). LAH reduction of threo-1azido-2-iodo-1.2-diphenylethane⁵ (8, 5.00 g) gave 2.59 g of colorless solid. Its nmr spectrum (CDCl₃) showed the absence of cis-stilbene vinyl protons at τ 3.48. Two upfield singlet absorptions at τ 6.70 and 7.10 in the ratio of 11:2, respectively, were assigned to cis- and trans-2,3-diphenylaziridines, respectively. To 2.04 g of the crude product was added 30 ml of 10% HCl. The undissolved solid, 0.74 g after drying, was trans-stilbene: mp 121-123°, authentic sample mp 124-125°; nmr (CDCl₃) showed the characteristic strong singlet at τ 2.96.

Neutralization of the acidic filtrate with 20% NaOH produced colorless crystals of cis-2,3-diphenylaziridine (19), 1.16 g (41 %) after drying: mp 76-80°; mp 81-82° from Skellysolve B (lit.32 mp 81-82°); nmr (CCl₄) showed singlets at τ 8.95, 6.65, and 8.72 (N-H).

The N-phenylcarbamyl derivative melted at 160-161° (lit. 33 163-164°).

cis-2,3-Dimethylaziridine (21). The LAH reduction of threo-2azido-3-iodobutane⁵ (10, 8.45 g) required o modification of the work-up procedure due to the high volatility of the product. The dried ether solution of the aziridine 21 was distilled under reduced pressure (ca. 50 mm) from a 40° water bath. The remaining product was analyzed by nmr (CCl₄) which showed, in addition to

^{(28) &}quot;NMR Spectra Catalog," compiled by N. S. Bhacca, L. F. Johnson, and J. N. Shoolery, Varian Associates, 1962.

⁽²⁹⁾ D. V. Kashelikar and P. E. Fanta, J. Amer. Chem. Soc., 82, 4927 (1960).

⁽³⁰⁾ All amine and aziridine derivatives were prepared by mixing equal molar amounts of the amine or aziridine with the reactants in the appropriate solvent unless otherwise stated.

⁽³¹⁾ A. Weissberger and H. Bach, Ber., 64, 1095 (1931); 65, 631 (1932).

⁽³²⁾ D. A. Darapsky and H. Spannagle, J. Prakt. Chem., 272 (1915).

⁽³³⁾ K. Kotahonoki, K. Kotera, Y. Matsukawa, S. Miyozaki, T. Okada, H. Takahashi, and Y. Takano, *Tetrahedron Lett.*, 1062 (1965).

25% ether, absorptions at τ 8.08 (m, 2), 8.77 (s, 1, vanishes in presence of D_2O), and 8.95 (d, 6, $J = 5.5 \text{ Hz}, CH_3$).

The N-phenylthiocarbamyl derivative was prepared in 75% yield: crude mp 87-91°; mp 96-97° from acetone-Skellysolve B.

Anal. Calcd for C11H14N2S: C, 64.04; H, 6.84. Found: C, 64.21; H, 6.95.

The presence of the aziridine 21 in the ether distillate (see above) was determined by treatment with gaseous HCl. The white solid which formed was filtered and dried under vacuum, 0.50 g: mp 141-147°; nmr (CDCl₃ and trace of DMSO- d_6) τ 1.53 (s broad, 3, $W_{1/2}$ = 13 Hz), 5.57 (broadened pentet, 1, J = 6 Hz), 6.62 (broadened pentet, 1, J = 6 Hz), and 8.43 (t, 3, J = 7 Hz).

trans-2,3-Dimethylaziridine (20). The product (2.65 g) from LAH reduction of erythro-2-azido-3-iodobutane⁵ (9), 10.0 g, was worked up as described for 21. The nmr spectrum (CCl₄) showed, in addition to 35% ether, absorptions at τ 8.53 (m, 2, Az), 8.87 (d, ca. 6, J = 4.5 Hz, CH₃), and 9.45 (s, 1, vanishes in presences of D₂O). The N-phenylthiocarbamyl derivative was prepared in ca. 70% yield: crude mp 85-89°; mp 93.5-95° from acetone-Skellysolve B. Anal. Calcd for C11H14N2S: C, 64.04; H, 6.84. Found: C,

64.19: H. 6.98. The presence of 20 in the ether distillate (see above) was determined by treatment with gaseous HCl which gave erythro-3-chloro-2-aminobutane hydrochloride: mp 171-172.5° (from acetonemethanol); nmr (CDCl₃-DMSO- d_6) τ 1.59 (s broad, 3, $W_{1/2} = 20$ Hz), 5.32 (q of doublets, J = 6 Hz, J = 3.5 Hz), 6.42 (q of doublets, 1, J = 6.5 Hz, J = 3.5 Hz, 8.43 (d, 3, J = 6.5 Hz), and 8.59 (d, 3, $J = 6.5 \, \text{Hz}$).

Anal. Calcd for C₄H₁₁NCl₂: Cl, 49.22. Found: Cl, 49.13.

trans-2.3-Diethylaziridine (22). LAH reduction of 10.0 g of erythro-3-azido-4-iodohexane (11) gave 2.18 g of a colorless liquid; nmr (CDCl₃) 7 8.2-9.3 (broad).

The crude N-phenylcarbamyl derivative melted at 73-75°; mp 75-77° from Skellysolve B-ethyl acetate.

Anal. Calcd for C13H18N2O: C, 71.52; H, 8.31. Found: C, 71.60; H, 8.43.

erythro-3-Azido-4-iodo-2,5-dimethylhexane (12) was prepared from trans-2,5-dimethylhexene in 96% yield; nmr (CCl₄) τ 5.94 (d of doublets, 1, J = 11 Hz, J = 2 Hz), 6.48 (d of doublets, J = 11Hz, J = 2.5 Hz), 7.33 (sextet of doublets, J = 6.5 Hz, J = 2.5 Hz), 8.8 (m, 1, $W_{1/2} = ca.$ 20 Hz), 8.95 (t, 3, J = 6.5 Hz), and 9.12 (t, 3, $J = 6.5 \, \text{Hz}$).

Anal. Calcd for C₈H₁₆IN₃: C, 34.18; H, 5.74. Found: C, 34.31; H, 5.84.

trans-2,3-Diisopropylaziridine (23). LAH reduction of erythro-3azido-4-iodo-2,5-dimethylhexane (12, 10.5 g) gave after distillation of the ether at ca. 15 mm, 3.58 g of a colorless liquid; nmr (CCl₄) τ 8.70 (m, 2), 9.02 (s, 14, $W_{1/2} = 4$ Hz), and 9.38 (s, 1, N-H, vanishes in presence of D₂O). An nmr spectrum (ether) as well as gc analysis at 25° on Carbowax 20M before the ether distillation was complete indicated a trace amount (<5%) of trans-diisopropylethylene.

The N-phenylcarbamyl derivative (91%) melted at 96-97.5°; mp 97-98° after several recrystallizations from Skellysolve B.

Anal. Calcd for C15H22ON2: C, 73.13; H, 9.00. Found: C, 72.92; H. 8.83

trans-2-Phenyl-3-methylaziridine (24). LAH reduction of erythro-2-azido-1-iodo-1-phenylpropane⁵ (13, 10.3 g) gave 4.93 g of a colorless liquid, the nmr spectrum (CCl4) of which showed the presence of ca. 5% trans-1-phenylpropene in addition to the aziridine 24 at τ 2.89 (s, 5), 7.56 (d, 1, J = 2.8 Hz), 8.17 (m, 1), 8.70 (s broad, 1, vanishes in presence of D_2O), and 8.80 (d, 3, J = 5.3 Hz).³⁴

The N-phenylcarbamyl derivative was prepared in quantitative yield: mp 125-134°; recrystallized from acetone, mp 144-146°. Anal. Calcd for $C_{16}H_{16}N_2O$: C, 76.16; H, 6.39. Found: C,

76.12; H, 6.58. LAH reduction of 2β -azido- 3α -iodocholestane (30),⁵ 366 mg, led to

228 mg of solid which on trituration with methanol yielded 178 mg of 2-cholestene (31), mp 67-69°, identical with an authentic sample.

6-Azabicyclo[3.1.0]hexane (25). LAH reduction of trans-1azido-2-iodocyclopentane (14), 10.00 g, gave 2.85 g of a volatile colorless liquid; nmr (CCl₄) τ 7.65 (s broad, 2, $W_{1/2}$ = 3 Hz, Az), 7.9-8.8 (m, 6), and 8.52 (s broad, 1, vanishes with D_2O).

The N-p-nitrobenzoyl derivative was prepared in 51% yield: mp 93-99°; after several recrystallizations from Skellysolve F-benzene, mp 108-110°; ir (KBr) 1650 cm⁻¹ (tertiary amide); nmr (CDCl₃) τ 1.70 (4, A_2B_2 pattern), 6.70 (s broad, 2, $W_{1/2} = 3$ Hz, Az), and 7.6-8.8 (m, 6).

Anal. Calcd for $C_{12}H_{12}O_3N_2$: C, 62.06; H, 5.21. Found: C, 62.21; H, 5.36.

The N-phenylthiocarbamyl derivative melted at 165-167° (lit. 35 167-168°).

7-Azabicyclo[4.1.0]heptane (26). LAH reduction of 10.0 g of trans-1-azido-2-iodocyclohexanes gave 3.97 g of 26: ir (neat) 3210 cm⁻¹; nmr (CCl₄) τ 7.9–9.1 (complex multiplet), 7.93 (s, broad, 2, $W_{1/2} = 6$ Hz), 8.49 (s, 1, vanishes with D₂O), and only a trace of vinyl protons at 4.34 attributed to less than 2% of cyclohexene.

The crude aziridine 26, 3.97 g, was treated with 5.85 g of benzovl chloride. Work-up gave a colorless oil, which upon treatment with Skellysolve B-benzene (1:3) partially solidified, 0.85 g, mp 148-160°.

The major portion of this solid was insoluble in most solvents. Although vigorous bumping ensued, the product was recrystallized several times from ethanol to give a high-melting product which was assigned the structure N,N'-dibenzoyl-N-(trans-2-chlorocyclohexyl)-trans-diaminocyclohexane: mp 242-244°; ir (KBr) 3300 (N-H), 1645 (amide C=O), 1620 (amide C=O), 1550 (amide II band), and 690 cm⁻¹; the molecular ions at m/e 438 and 440 with relative intensities of 3:1 and m/e 403 (consistent with one chlorine atom in the molecule).

Anal. Calcd for C₂₆H₃₁N₂O₂Cl: C, 71.13; H, 7.12. Found: C, 71.25; H, 7.27.

The Skellysolve B-benzene filtrate (see above) was concentrated in vacuo and the residue redissolved in ether. Cooling to -10° effected the crystallization of N-benzoyl-7-azabicyclo[4.1.0]heptane, 3.54 g (38% yield): mp 73-76°; mp 76-77° from ether (lit.36 mp 77–78°).

The N-phenylcarbamyl derivative of 26 melted at 154-157° (from methanol) (lit.12 mp 158-159°).

trans-1-Azido-2-iodocycloheptane (16) was prepared by IN₃ addition to freshly distilled cycloheptene in 75% yield; nmr (CCl₄) τ 5.82 (m, 1), 6.05 (m, 1), and 8.0 (m, 10).

8-Azabicyclo[5.1.0]octane (27). LAH reduction of 11.16 g of trans-1-azido-2-iodocycloheptane (16) gave 4.51 g of 27; nmr $(CDCl_{a})$ showed two major envelopes of absorptions at τ 7.92 (s broad, $W_{1/2} = 9$ Hz) and from 8.0 to 9.1.

The N-p-nitrobenzoyl derivative was prepared in 65% yield: mp 91-101°; mp 98-101° after several recrystallizations from Skellysolve F-chloroform.

Anal. Calcd for C14H16O3N2: C, 64.60; H, 6.20. Found: C, 64.30; H, 6.28.

The N-phenylthiocarbamyl derivative, mp 99-109°, was prepared in 89% yield; mp 119.5-121° (from ethanol) (lit. 37 120.5°).

9-Azabicyclo[6.1.0]nonane (28). LAH reduction of trans-1azido-2-iodocyclooctane (17),5 10.00 g, gave 4.44 g of a colorless liquid: nmr (CCl₄) 7 7.75–9.20; picrate, mp 205–209° (lit.²⁹ 190– 195°).

The N-benzoyl derivative was prepared in quantitative yield: mp 68-71°, from Skellysolve B; ir and nmr were identical with those of an authentic sample. 38

1,2-Indenimine (34). LAH reduction of 10.00 g of trans-1azido-2-iodoindan (32) gave 3.95 g of an unstable brown oil. If the product was treated with phenyl isocyanate before it darkened considerably, the N-(phenylcarbamyl)-1,2-indenimine was obtained in variable yield; mp 144-147° (lit. 12 144-146°).

N-(Benzoyl)-1,2-indenimine was obtained, melting at 128-130°; ir (KBr) 1650 cm⁻¹; nmr (CDCl₃) upfield absorptions at τ 3.88 (d, 1), 4.95 (m, 1), and 6.53 (m, 2).

Anal. Calcd for $C_{16}H_{13}NO$: C, 81.68; H, 5.57. Found: C, 81.45; H, 5.60.

1,2,3,4-Tetrahydro-1,2-naphthalenimine (35). LAH reduction of 33,5 10.00 g, gave about 4.0 g of a yellow oil after treatment with charcoal. This product was very unstable and began turning black within 1 hr. A portion of this product was crystallized from benzene-pentane: mp 54-56° (lit. 12 51.5-53°).

(35) P. E. Fanta, J. Chem. Soc., 1441 (1957).

(36) M. Svoboda, J. Sicher, J. Farks, and M. Pankova, Collect. Czech. Chem. Commun., 20, 1426 (1965).

(37) P. B. Talukdar and P. E. Fanta, J. Org. Chem., 24, 555 (1959).
 (38) A. Hassner and F. W. Fowler, J. Amer. Chem. Soc., 90, 2869

(1968).

⁽³⁴⁾ It has been inferred that the doublet for the methyl protons of aziridine 18 occurs at τ 8.83. The coupling constant for the trans protons of the aziridine ring was reported as 2.8 Hz: S. J. Brois and G. P. Beardsley, Tetrahedron Lett., 5113 (1966).

The N-phenylcarbamyl derivative melted at $158-159^{\circ}$, from ace-tone-Skellysolve B (lit.¹² mp 161–162.5°).

LAH Reduction of 3-Azido-2-iodo-1,3-diphenylpropanone (36). From 7.52 g of 36⁶ 3.77 g of 1-amino-1,3-diphenyl-3-propanol (37) was obtained as a colorless oil, which crystallized from benzene-hexane: mp 103-105° (lit.³⁹ mp 105-108° for the diastereomeric mixture); nmr (CDCl₃) τ 2.60 (m, 10), 5.07 (m, 1), 5.88 (m, 1), 6.90 (s broad, *ca*. 3, NH₂ and OH), and 7.79 (m, 2). The α isomer was concentrated by repeated crystallization from benzene: mp 124-125° (lit. mp 124-125° ³⁹ and 122-124° ⁴⁰).

LAH Reduction of *erythro*-2-Iodo-3-azido-3-phenylpropionate. From 10.10 g of *erythro*-2-iodo-3-azidophenylpropionate was obtained 4.21 g of a colorless oil. The spectrum showed the presence of cinnamyl alcohol (59% on integration of vinyl protons *vs.* aromatic protons) which was isolated, 2.21 g, by treating an ether solution of the crude product with 10% HCl: mp 29–30° (lit.⁴¹ mp 33°). Basification of the above acid wash gave several products (by nmr) and the isolation of an aziridine appeared futile.

1-Azaspiro[2.5]octane (39). LAH reduction of 9.18 g of 2-azido-1-iodomethylcyclohexane (38)⁵ gave 3.85 g of a colorless liquid: nmr (CCl₄) τ 8.20–8.80 (envelope of multiplets), 8.62 (sharp singlet extending out of multiplet envelope), and 9.29 (s, 1, vanishes with D₂O).

The N-phenylcarbamyl derivative was prepared in 89% yield: mp $151-151.5^{\circ}$ (from acetone) (lit.³ mp $149.5-150.5^{\circ}$).

2,2-Dimethylaziridine (41a). LAH reduction of 10.3 g of **40a**⁵ after work-up as described for **21** gave 2.40 g of **41a** identical by ir with authentic material;⁴² nmr τ 9.39 (s, 1, vanishes in presence of D₂O), 8.32 (s, 6, CH₃), and 8.60 (s, 2, Az) in addition to ether absorptions which integrated to *ca*. 50% of the total product.

The N-phenylthiocarbamyl derivative prepared from the crude product melted at $86-89^{\circ}$; mp $92.5-93.5^{\circ}$ (from Skellysolve B-trace of acetone).

Anal. Calcd for $C_{11}H_{14}N_2S$: C, 64.04; H, 6.84. Found: C, 63.95; H, 6.90.

1-Iodo-2-azido-2-phenylpropane (40b) was prepared from α -methylstyrene (42b) in variable yield (the olefin seemed to polymerize in acetonitrile): nmr (CCl₄) τ 2.68 (s, 5), 6.59 (s, 2), and 8.21 (s, 3).

Anal. Calcd for $C_9H_{10}IN_3$: C, 37.65; H, 3.51. Found: C, 38.68; H, 3.89.

2-Methyl-2-phenylaziridine (41b). LAH reduction of 40b, 10.30 g, gave 4.78 g of 41b as an oil: nmr (CCl₄) τ 2.80 (m, 5), 8.28 (d broad, 2, J = 2 Hz, Az), 8.51 (s, 3, CH₃), and 8.98 (s, 1, vanishes in presence of D₂O), as well as 10% of 1-methyl-1-phenylethylene (42).

The N-phenylcarbamyl derivative (68%) melted at 92–94° after several recrystallizations from Skellysolve F-dichloromethane.

Anal. Calcd for $C_{16}H_{16}ON_2$: C, 76.16; H, 6.39. Found: C, 76.10; H, 6.52.

8-Azido-9-iodo-menth-2-ol acetate (40c) was prepared from dihydrocarvenyl acetate in 84% yield: nmr (CCl₄) showed characteristic absorptions at τ 5.6 (m, 1, $W_{1/2} = 20$ Hz) and 6.62 (s, 2, CHI). This iodo azide crystallized slowly in pentane at -10° , mp 57-58°.

Anal. Calcd for $C_{12}H_{20}N_3O_2I$: C, 39.46; H, 5.52. Found: C, 39.89; H, 5.17.

LAH Reduction of 8-Azido-9-iodo-menth-2-ol Acetate (40c). From 11.00 g, was obtained 5.19 g of a viscous oil: nmr (CCl₄) τ 5.33 (s broad, $W_{1/2} = 5$ Hz) and 6.9 (s broad, $W_{1/2} = 15$ Hz which greatly decreased in intensity upon the addition of D₂O). Integration indicates the presence of 30% of dihydrocarveol. Treatment of an ether solution of the crude product with gaseous HCl produced 4.46 g of a mixture of ξ -chloro- ξ -aminomenth-2-ol isomers, mp 122-124°, into a soft glass; the product was not amenable to crystallization. An analytical sample was prepared by washing the salt with ether which had been saturated with HCl.

Anal. Calcd for $C_{10}H_{21}ONC1$: C, 49.59; H, 8.74. Found: C, 51.96; H, 9.01.

2,2-Diphenylaziridine (41d). The LAH reduction of 10.0 g of **40d**⁵ gave 3.85 g of a pale yellow liquid, containing 22% of **42d** by nmr. Partitioning between 15% HCl and ether furnished on work-up 0.94 g of 1,1-diphenylethylene (**42d**) and a yellow oil which crystallized giving 2.80 g of **43**: mp 101-104°; mp 108.5-

(40) G. H. Coleman and D. Craig, J. Amer. Chem. Soc., 49, 2593 (1927).

110° from ethyl acetate-Skellysolve B; nmr (CDCl₃) τ 7.82 (s broad, 3, $W_{1/2} = 35$ Hz), 6.68 (s broad, 2, $W_{1/2} = 7$ Hz), and 2.4-2.9 (m, 10). It was concluded that the aziridine (41d) formed in this reduction was hydrolyzed under the aqueous acid treatment to give 2-amino-1,1-diphenylethanol (43).

Anal. Calcd for C₁₄H₁₅NO: C, 78.84; H, 7.09. Found: C, 78.79; H, 7.24.

The monobenzoyl derivative of the amino alcohol was obtained by treatment with 1 equiv of triethylamine and benzoyl chloride: mp 180–182°; mp 181.5–182° from chloroform; nmr (DMSO- d_6) τ 5.87 (d, 2, J = 5.5 Hz), 3.80 (s, 1), and 1.8–2.9 (m, 15).

Anal. Calcd for $C_{21}H_{19}NO_2$: C, 79.47; H, 6.03. Found: C, 79.27; H, 5.91.

1-Azido-2-iodo-1-phenylcyclopentane (44) was prepared from 1-phenylcyclopentene (46) in 95% crude yield. The iodo azide was recrystallized from methanol (mp 46.5–47°), but decomposed to a black tar upon standing 2 days at room temperature: nmr ($CDCl_3$) τ 2.63 (s, 5), 5.33 (m, 1, CH–I), and 6.9–8.2 (m, 6).

Anal. Calcd for $C_{11}H_{12}IN_3$: C, 42.19; H, 3.86. Found: C, 44.60; H, 3.29.

1-Phenyl-6-azabicyclo[3.1.0]hexane (48). The LAH reduction of 2.02 g of 44 gave 1.0 g of the colorless unstable oil containing 22% of 46 by nmr.

Treatment with benzoyl chloride led to N-benzoyl-3-amino-2phenylcyclopentene (**50**): mp 193.5–194.5° (from methanol); ir (KBr) 3350 (amide N-H), 1620 and 1525 (amide I and II bands) cm⁻¹; nmr (CDCl₃) showed a pattern identical with that of **51** (see below).

Anal. Calcd for C₁₅H₁₇NO: C, 82.10; H, 6.51. Found: C, 81.44; H, 6.77.

1-Azido-2-iodo-1-phenylcyclohexane (45) was prepared from 47 in 92% yield: mp 75–76° (from methanol); nmr (CCl₄) τ 2.56 (s, 5), 5.3 (s broad, 1, $W_{1/2}$ = 8 Hz, CH–I), and 8.1 (m, 8).

Anal. Calcd for $\dot{C}_{12}H_{14}IN_3$: C, 44.06; H, 4.31. Found: C, 44.24; H, 4.31.

1-Phenyl-7-azabicyclo[4.1.0]heptane (49). LAH reduction of 45, 10.10 g, gave 4.8 g of a colorless liquid which contained 20% of 47 (by nmr) and decomposed exothermically if left standing (however, the product appeared to be stable in ether solution).

The preparation of the benzoyl derivative (74%) in benzene resulted in rearrangement to N-benzoyl-3-amino-2-phenylcyclohexene (51): mp 159–159.5° (from methanol); ir (KBr) 3350 (amide N–H), 1625 and 1520 (amide I and II bands) cm⁻¹; mmr (CDCl₃) τ 2.32–2.90 (m, 10), 3.53–4.20 (2, broadened multiplet with a probable triplet at τ 5.67, J = 4 Hz), 4.70 (s broad, 1, $W_{1/2} = 15$ Hz), and 7.52–8.52 (m, 6).

Anal. Calcd for $C_{19}H_{19}NO$: C, 82.28; H, 6.91. Found: C, 81.80; H, 6.81.

1-Azido-2-iodo-1-methylcyclohexane (52) was prepared from 1methylcyclohexene in 95% yield: nmr (CCl₄) τ 5.72 (pseudoquartet, 1, CH–I), 7.6–8.6 (complex multiplet), and 8.51 (s, 3).

1-Methyl-7-azabicyclo[4.1.0]heptane (53). LAH reduction of 13.3 g of 52 gave 4.56 g of a colorless liquid: nmr (CCl₄) showed an exchangeable N-H at τ 9.19 and a strong singlet extending out of the methylene envelope at τ 8.78.

The N-benzoyl derivative was a gummy solid crystallized from Skellysolve F-ether, mp 46-52°, and recrystallized several times for analysis: mp $51.5-52.5^{\circ}$; ir (KBr) 1650 cm⁻¹.

Anal. Calcd for $C_{14}H_{17}ON$: C, 78.10; H, 7.96. Found: C, 77.61; H, 8.05.

The product underwent slight changes during recrystallization; an insoluble portion was repeatedly filtered off. This more polar product was characterized as N-benzoyl-2-amino-1-methylcyclohexanol: ir (KBr) 3450 (OH), 3300 (NH), 1648 and 1550 cm⁻¹ (amide I and II); nmr (DMSO- d_6) τ 5.42 (s, 1, *t*-OH), 6.10 (s broadened singlet, 1, $W_{1/2} = 20$ Hz), 8.00–8.80 (m, 8), 8.83 (s, 3), and the aromatic protons. It was observed that these peaks were obviously absent in the ir and nmr of the crude product.

Anal. Calcd for $C_{14}H_{19}O_2N$: C, 72.07; H, 8.21. Found: C, 71.64; H, 8.16.

2-Azido-3-iodo-2-methylbutane (54) was prepared from 2-methyl-2-butene: bp 52° (0.1 mm); nmr (CCl₄) τ 5.86 (q, 1, J = 7 Hz, CH–I), 8.10 (d, 3, J = 7 Hz), 8.53 (s, 3), and 8.57 (s, 3).

Anal. Calcd for $C_5H_{10}IN_3$: C, 25.12; H, 4.22. Found: C, 25.44; H, 4.31.

2,2,3-Trimethylaziridine (56). LAH reduction of 10.32 g of **54** gave after distillation of the ether under reduced pressure 2.10 g of a volatile liquid: nmr (CCl₄) τ 8.28 (q broad, 1, J = 6Hz, Az), 8.80 (s, 3), 8.90 (d, 3, J = 6 Hz), 8.92 (s, 3), and 9.03 (s, 1, vanishes in presence of D₂O).

⁽³⁹⁾ W. Stuhmer and W. Heinrich, Chem. Ber., 84, 224 (1951).

⁽⁴¹⁾ C. D. Hodgman, Ed., "Handbook of Chemistry and Physics," Chemical Rubber Publishing Co., Cleveland, Ohio, 1960.

⁽⁴²⁾ G. Meguerian and L. B. Clapp, J. Amer. Chem. Soc., 73, 2121 (1951).

The N-phenylthiocarbamyl derivative was prepared in 82% yield in Skellysolve B: mp 103-109°; recrystallized from Skellysolve B-acetone, mp 114-115°.

Anal. Calcd for C12H15N2S: C, 65.71; H, 6.89. Found: C, 65.72; H, 7.18.

2-Azido-3-iodo-2-methylpentane (55) was prepared from 2methyl-2-pentene in 60% yield after purification on an alumina column: nmr (CCl₄) 7 4.11 (m, 1, CH-I), 8.20 (m, 2), 8.48 (s, 3), 8.54 (s, 3), and 8.93 (t broad, 3).

Anal. Calcd for C₆H₁₂IN₃: C, 28.47; H, 4.78. Found: C, 28.69: H. 4.89.

3-Ethyl-2,2-dimethylaziridine (57). LAH reduction of 10.8 g of 55 gave 2.50 g of a volatile liquid; nmr (CCl₄) τ 9.30 (s broad, 1, $W_{1/2} = 6$ Hz, exchangeable N-H), 8.40-9.15 (m).

The N-phenylthiocarbamyl derivative was prepared in 88% yield in Skellysolve B: mp 87-90°; recrystallized from Skellysolve Bacetone, mp 90-91°.

Anal. Calcd for C13H18N2S: C, 66.62; H, 7.74. Found: C, 66.67; H, 7.65.

The N-p-nitrobenzoyl derivative melted at 55.5-57.5° after recrystallization from pentane.

Anal. Calcd for C13H16O2N: C, 62.89; H, 6.50. Found: C, 62.92; H, 6.52.

A higher melting product was obtained from the mother liquors

of the N-p-nitrobenzoyl derivative recrystallizations. The side product was characterized as N-p-nitrobenzoyl-3-amino-2-methylpentan-2-ol: mp 132-134°; mp 135-137° after recrystallization from Skellysolve F-ethyl acetate; nmr (CDCl₃ and a trace of DMSO- d_6) τ 1.80 (A₂B₂ pattern, 4), 2.17 (d broad, 1, J = 10 Hz), 6.08 (t of doublets, 1, J = 10 Hz; J = 3.5 Hz), 2.3 (m, 2), 8.78 (d, 6), and 9.08 (t broad, 3, J = 7 Hz).

Anal. Calcd for C₁₃H₁₈O₄N₂: C, 58.63; H, 6.81. Found: C, 58.65; H, 6.77.

2,2,3,3-Tetramethylaziridine. LAH reduction of 10.0 g of 2azido-3-iodo-2,3-dimethylbutane¹³ gave, after distillation of the ether at ca. 20 mm, 2.20 g of a volatile liquid, the ir spectrum of which was identical with that reported;² nmr (CCl₄) τ 8.80 (s) and 2% of tetramethylethylene by integration of the 8.39 singlet.

The N-p-nitrobenzoyl derivative (100%) melted at 135-139°: mp 140-141° after recrystallization from Skellysolve B-trace of benzene; ir (KBr) 1640 cm⁻¹.

Anal. Calcd for C13H16N2O: C, 62.89; H, 6.50. Found: C, 63.04; H, 6.70.

Acknowledgment. This investigation was supported by Public Health Service Grant CA-4474 from the National Cancer Institute.

Acylation Mechanisms in Aprotic Solvents. I. Methanolysis of *p*-Nitrobenzoyl Chloride in Acetonitrile¹

Dennis N. Kevill and Fred D. Foss

Contribution from the Department of Chemistry, Northern Illinois University, DeKalb, Illinois 60115. Received March 7, 1969

Abstract: Contrary to previous proposals, the third-order kinetic term frequently observed for alcoholyses of acvl halides in aprotic solvents does not result from a push-pull mechanism. The methanolysis of p-nitrobenzoyl chloride (PNBC) in acetonitrile obeys the kinetic formulation: $d[HCl]/dt = k_2[PNBC][MeOH] + k_3[PNBC][MeOH]^2$. The reaction is not catalyzed by addition of phenol, a more electrophilic but less nucleophilic species than methanol, and an alternative mechanism is proposed in which, for over-all reaction, a first-formed tetrahedral intermediate is deprotonated by either a solvent molecule (second-order kinetics) or a second methanol molecule (third-order kinetics) to give a new tetrahedral intermediate which collapses to products. Consistent with this formulation, addition of chloride ion (a strong base in acetonitrile) leads to a tremendous acceleration and, for a given methanol concentration, this has the formulation: $d[HCl]/dt = k_3' [PNBC][MeOH][Cl^-]$. With increase in [MeOH], there is an appreciable decrease in k_{3} , consistent with a reduction in chloride ion basicity due to specific solvation. The claim by Briody and Satchell to have excluded the possibility of a tetrahedral intermediate mechanism for acetonitrile reactions of chloroacyl chlorides with phenols, and to have established a synchronous SN2 type mechanism, is questioned and an alternative explanation of their kinetic data in terms of conventional ionization and tetrahedral intermediate mechanisms is presented.

Several studies of the ethanolysis of acyl chlorides in aprotic solvents have led to third-order kinetics, first order in acyl halide and second order in ethanol.²⁻⁴ The apparent involvement of two alcohol molecules has usually been explained^{4,5} in terms of a push-pull mechanism of the type postulated by Swain for substitution reactions at a saturated carbon.6

Although alcohol molecules can serve as electrophilic as well as nucleophilic reagents,⁷ it must be borne in mind that the mechanism for direct nucleophilic attack upon substrate molecules is considered to have different characteristics for attack at a saturated and at a carbonyl carbon. An extension, merely on the basis of kinetic similarities, of theories applied to one class of substitutions to those of the other type must be regarded as, at best, a dubious procedure.

Renewed interest in these reactions arose following studies in our laboratories of the reactions between alkyl chloroformates and silver nitrate in acetonitrile,8,9 the

^{(1) (}a) A preliminary communication of a portion of these results has appeared previously: D. N. Kevill and F. D. Foss, *Tetrahedron Letters*, 2837 (1967). (b) Presented in part at the 153rd National Meeting of (b) American Chemical Society, Miami Beach, Fla., April 1967.
(c) A. A. Ashdown, J. Amer. Chem. Soc., 52, 269 (1930).
(d) R. F. Hudson and B. Saville, J. Chem. Soc., 4121 (1955).
(e) W. R. Gilkerson, J. Phys. Chem., 60, 1142 (1956).

⁽⁵⁾ E. S. Gould, "Mechanism and Structure in Organic Chemistry,"

Holt, Rinehart and Winston, New York, N. Y., 1959, p 334.

⁽⁶⁾ C. G. Swain, J. Amer. Chem. Soc., 70, 1119 (1948).

⁽⁷⁾ Y. Pocker, J. Chem. Soc., 1179 (1959).

⁽⁸⁾ D. N. Kevill and G. H. Johnson, J. Amer. Chem. Soc., 87, 928 (1965).

⁽⁹⁾ D. N. Kevill and G. H. Johnson, Chem. Commun., 235 (1966).